

How to Abuse and Fix Authenticated Encryption Without Key Commitment

Ange Albertini and Thai Duong, *Google Research;* Shay Gueron, *University of Haifa and Amazon;* Stefan Kölbl, Atul Luykx, and Sophie Schmieg, *Google Research*

https://www.usenix.org/conference/usenixsecurity22/presentation/albertini

This paper is included in the Proceedings of the 31st USENIX Security Symposium.

August 10-12, 2022 • Boston, MA, USA

978-1-939133-31-1

Open access to the Proceedings of the 31st USENIX Security Symposium is sponsored by USENIX.

How to Abuse and Fix Authenticated Encryption Without Key Commitment*

Ange Albertini¹, Thai Duong¹, Shay Gueron^{2,3}, Stefan Kölbl¹, Atul Luykx¹, and Sophie Schmieg¹

¹Security Engineering Research, Google ²University of Haifa ³Amazon

Abstract

Authenticated encryption (AE) is used in a wide variety of applications, potentially in settings for which it was not originally designed. Recent research tries to understand what happens when AE is not used as prescribed by its designers. A question given relatively little attention is whether an AE scheme guarantees "key commitment": ciphertext should only decrypt to a valid plaintext under the key used to generate the ciphertext. Generally, AE schemes do not guarantee key commitment as it is not part of AE's design goal. Nevertheless, one would not expect this seemingly obscure property to have much impact on the security of actual products. In reality, however, products do rely on key commitment. We discuss three recent applications where missing key commitment is exploitable in practice. We provide proof-of-concept attacks via a tool that constructs AES-GCM ciphertext which can be decrypted to two plaintexts valid under a wide variety of file formats, such as PDF, Windows executables, and DICOM. Finally we discuss two solutions to add key commitment to AE schemes which have not been analyzed in the literature: a generic approach that adds an explicit key commitment scheme to the AE scheme, and a simple fix which works for AE schemes like AES-GCM and ChaCha20Poly1305, but requires separate analysis for each scheme.

1 Introduction

Authenticated Encryption. Symmetric-key encryption (SKE) has been the source of many attacks over the years. The main culprit is the use of malleable, unauthenticated schemes like CBC, and their susceptibility to padding oracle [Vau02] and related attacks. Such attacks are found as frequently against systems designed in the 90's as they are today; recent research [FIM20] shows that CBC continues to be an attack vector.

Beck et al. [BZG20] cite flaws in Apple iMessage, OpenPGP, and PDF encryption as examples to argue that practitioners are often only convinced that unauthenticated SKE is insecure when they see a proof-of-concept exploit. Similar efforts are deemed necessary to demonstrate the exploitability of cryptographic algorithms such as SHA-1 [SBK⁺17].

The vast majority of applications should default to using authenticated encryption (AE) [BN00, KY00], a well-studied primitive which avoids the pitfalls of unauthenticated SKE with relatively small performance overhead. AE schemes are used in widely adopted protocols like TLS [Res18], standardized by NIST [NIS07a, NIS07b] and ISO [IS009], and are the default SKE option in modern cryptographic libraries such as NaCl [nac] and Tink [tin].

With AE more widely used, recent research focuses on its security guarantees in settings which push the boundaries and assumptions of conventional AE, such as understanding nonces [RS06], multiple decryption errors [BDPS13], unverified plaintext [ABL⁺14], side channel leakage [BMOS17], multi-user attacks [BT16], boundary hiding [BDPS12], streaming AE [HRRV15], and variable-length tags [RVV16]. Furthermore, constructions and security models have received additional scrutiny due to two recent competitions focusing on AE: CAESAR [CAE14] and the NIST lightweight cryptography competition [nis].

Key Commitment. Among the extended, desirable properties explored is the relatively little-studied idea of AE *key commitment*, which we intuitively explain as follows.

One of the defining design goals of AE is ciphertext integrity: if recipient A decrypts a ciphertext with the key K_A into a valid plaintext, meaning authentication succeeds, then A knows that the ciphertext has not been modified during transmission. Intuitively, one might mistakenly extend that integrity guarantee to keys, i.e., if some other recipient B decrypts the same ciphertext with their key K_B , then decryption would fail. However, this is neither an AE design goal, nor a guaranteed property, and there are secure and globally deployed AE schemes where both recipients can successfully

^{*}The full version of this work can be found at https://ia.cr/2020/ 1456. This is an abridged version.

decrypt the same ciphertext.

Key commitment guarantees that a ciphertext C can only be decrypted under the same key used to produce C from some plaintext. Schemes where it is possible to find a ciphertext which decrypts to valid plaintexts under two different keys do *not* commit to the key.

Initially studied and formalized for AE by Farshim et al. [FOR17] under the name "robustness", key commitment might seem like an academic pursuit. Yet Dodis et al. [DGRW18] and Grubbs et al. [GLR17a] show how to exploit AE schemes which do not commit to the key in the context of abuse reporting in Facebook Messenger. Nevertheless, AE key commitment has not received much attention and the concept can be overlooked during deployment.

1.1 Contributions

Facebook Messenger might seem like a niche use of AE which implicitly relies on key commitment, and was exploitable. However, we show that is not the case. We conduct a thorough study of AE key commitment.

Exploration of vulnerable settings or products:

We found three settings in the past year: key rotation in key management services, envelope encryption, and Subscribe with Google [Albb] (see Section 2). In concurrent work, Len et al. [LGR] found another. We expect there to be more.

Study of practical ways to exploit lack of key commitment:

We introduce new key commitment attacks against standardized AE schemes, such as AES-GCM-SIV and OCB, to complement the known attack against AES-GCM. These cryptographic attacks place restrictions on adversarially generated plaintext and ciphertext (see Section 3.4), thereby preventing their direct application to real-world settings. To turn the cryptographic attacks into practical ones, one can create binary polyglots, files which are valid in two different file formats. Whereas Dodis et al. [DGRW18] demonstrate binary polyglots for JPEG and BMP, we perform an extensive study of over 40 formats, extracting common characteristics and properties of these file formats which enable the creation of polyglots; we demonstrate practicality by creating a tool¹ to mix files of specific file formats, then tries to combine the input contents following various layouts, resulting in working binary polyglots made of more than 250 format combinations (see Section 4). Combined with another tool we made, we demonstrate how to efficiently turn the binary polyglot into AES-GCM ciphertext.

Simple and efficient ways to add key commitment to AE schemes:

Farshim et al. [FOR17], Grubbs et al. [GLR17a], and Dodis et al. [DGRW18] present both generic and optimized encryption

algorithms which include key commitment. However, none achieve the efficiency of AES-GCM, and require changes to the cryptographic algorithms used².

We propose simple solutions which have not been analyzed in the literature — amounting to black-box use of the AE schemes, with one additional block output — and analyze their security. One solution simply prepends a constant block of all zero's to the plaintext and encrypts the padded plaintext as normal; decryption looks for the presence of a leading block of zero's to verify the correct key was used (similarly, Krawczyk [Kra19, Section 3.1.1], too, proposed padding the last block in GCM). This padding solution does not necessarily work for any AE scheme and must be analyzed on a case-by-case basis, which we do for AES-GCM and ChaCha20Poly1305.

Another solution applies a generic composition to any given AE: the scheme's key is first used to derive a key commitment string and an encryption key; the encryption key is then used in the underlying AE scheme; the scheme outputs the ciphertext and the commitment string.

An instantiation of our generic composition is already publicly deployed as part of the latest version (2.0) of the AWS Encryption SDK [AWSa], an open source client-side encryption library. Key commitment is included in its default configuration. More details can be found in [Tri].

1.2 How to choose a fix

If your setting cannot tolerate ciphertext expansion, or needs a compact commitment, that is, where just a substring of the ciphertext (like the tag) must suffice to prevent key commitment attacks, then you must rely on prior solutions such as those proposed by Farshim et al. [FOR17], Grubbs et al. [GLR17a], and Dodis et al. [DGRW18]. Such compact commitments could also be useful to produce compact audit trails, where just the tag of a ciphertext is stored instead of the full ciphertext.

If your setting can tolerate a small amount of ciphertext expansion and does not need a compact commitment, then:

1. If you are using AES-GCM or ChaCha20+Poly1305 and cannot easily change algorithms or need a quick fix, use the padding fix (Section 5.3) and prepend 2κ zeroes for κ bits of security against key commitment attacks, e.g. 256 zeroes for 128 bits of security. For short-lived ciphertexts, or settings where the cost of executing 2^{64} computation outweighs the benefit of performing the attack, it suffices to use a single block to achieve only 64 bit key commitment security — this will not impact AE security.

¹https://github.com/corkami/mitra

²In fact, as explained by Dodis et al. [DGRW18], performance was the primary reason Facebook Messenger used AES-GCM for attachments, making Facebook Messenger vulnerable to attack, despite the fact that Grubbs et al. [GLR17a] had already proposed secure alternatives.

2. Otherwise use our generic solution which works with any AE scheme. We give a sample instantiation in Section 5.4 and in the full paper [ADG⁺20] achieving 128-bit security.

2 Real-World Settings

We highlight real-world scenarios where lack of AE key commitment could lead to vulnerabilities. These attacks do not break any properties of the underlying AE scheme, but rely on the fact that their applications implicitly assume that the schemes are key committing. We found vulnerabilities in real-world applications (see CVE-2020-8897) and this led to changes to widely used products like the AWS encryption SDK [Tri] and Subscribe with Google [Albb].

Key Rotation. A key management service (KMS) creates, removes, controls access to, and audits use of cryptographic keys. In such a service users typically identify and access cryptographic keys through URIs. An important feature of KMS's is key rotation, where keys are updated to limit the amount of data encrypted under a single key and reduce damage in case of a compromise.

After key rotation, the old key should still be available to decrypt old ciphertext but not be used to encrypt new data. Therefore different versions of a key exist simultaneously and there must be some mechanism to decide which key is used for encryption and decryption. If the AE used for encrypting the data is not committing to a key, then this could be exploited by an attacker. A user might assume that a ciphertext will decrypt to the same plaintext, independent of key rotations happening, which might not be the case in practice.

The scenario we are interested in here is, multiple users are accessing a key through a URI. One of the users is malicious and wants to distribute e.g., a malicious file and the AE scheme used is AES-GCM. The attacker proceeds as follows. First, create two keys K_1, K_2 and produce a ciphertext *C* which decrypts to a "good" file *M* under K_1 and to a "bad" file *M'* under K_2 . Next, import K_1 into the KMS and send everyone the ciphertext *C* which they can store and decrypt to *M* when needed. At a later point in time, the adversary imports K_2 to the KMS.

Now at this stage the question arises which key will be used to decrypt C if a user calls the KMS API with the key URI. The KMS might choose the right decryption key in one of the following ways:

1. By adding metadata to the ciphertext to identify the key. If the metadata is ensured to be authentic and bound to the ciphertext, K_1 will be used to decrypt *C*.

2. By trying out the keys until one successfully decrypts, starting with oldest version. In this case K_1 would successfully decrypt and reveal M.

3. By trying out the keys until one successfully decrypts, starting with newest version. In this case K_2 would successfully decrypt and reveal the malicious file M'.

4. By allowing the user to select the key version used to decrypt.

Note that if the adversary may delete or disable old key versions, a solution relying on (2) can still cause a decryption of C to the malicious file M'. This gives the adversary a simple trigger to enable/disable when the ciphertext should be decrypted to harmful content. The user will not detect that a different key was used, as the decryption is authentic.

Envelope Encryption. Envelope encryption is the term used by cloud service providers to describe the process where data is encrypted with a symmetric key, which in turn is encrypted under multiple symmetric or asymmetric recipient keys (i.e. a KEM). All major cloud service providers use envelope encryption, and typically use an AE scheme like AES-GCM for the symmetric encryption; see for example AWS [awsb] and Google Cloud [goo].

Envelope encryption users often — intuitively — expect that if the recipients receive the same ciphertext, then all will decrypt to the same plaintext. However this expectation is false: cloud services without key commitment can fall victim to attacks, where the same ciphertext will decrypt to different plaintexts under different keys. The AWS encryption SDK was vulnerable to this and as a result added the option for a key commitment [Tri].

The encryption of a message for two users can be summarized as follows. First, a random data encryption key K_{DEK} is generated and wrapped by the two users' keys which are provided through the encrypt API. Next, a per-message AES-GCM key K is derived using HKDF from K_{DEK} , a randomly generated message ID and fixed algorithm ID. A header is formed from the wrapped keys, the encryption context and other metadata. The header is authenticated using AES-GMAC with K and zero IV. The message M is then encrypted using AES-GCM with K, non-zero IV and fixed associated data. In the end this gives us a ciphertext which consists of a header H, header tag H_T , encrypted message C and authentication tag T. To decrypt, the SDK loops over the wrapped keys and returns the first one which it can successfully unwrap, which is then used to decrypt the ciphertext and obtain the message.

An attacker which wants to send different messages M, M' to two recipients, can do so by exploiting the lack of key commitment in GCM/GMAC. The attacker generates a random pair of $(K_{\text{DEK}}, K'_{\text{DEK}})$, derives (K, K') and encrypts (M, M') such that they form a single ciphertext *C* with a single valid authentication tag *T* (see Section 3.4 for details). The attacker then wraps K_{DEK} for one user and K'_{DEK} for the other user. At last there is still the header *H* and tag H_T which need to be valid. For this we can use the same approach as for the

ciphertext encryption, as GMAC is used for authentication. The encryption context can be used as an additional block and allows to *correct* the authentication tag, such that it is valid for both K and K'.

Subscribe with Google [Albb]. SwG is a service which allows users to subscribe to publications using Google accounts. Users pay to access "premium" content. Paying users see the content immediately, while others might see a preview, or nothing. Either the publisher or third party authorizers give users access to the premium content; examples of third party authorizers include a search indexer, content distribution network, or a third-party paywall service.

Publishers include both premium and preview content in a single document, with the premium content encrypted [Cry]. To do so, the publisher creates a random symmetric key, the *document key*, and a structure that includes the document key with access requirements, the *document crypt*. The document key encrypts the premium content using an AE scheme, and the document crypt is encrypted under the authorizers' public keys. The encrypted document crypts are placed in the document's header.

Whenever a client requests authorization, the authorizer decrypts the document crypt and checks the access requirements. If a client may access the premium content, then the document key is used to decrypt the content.

Analogous to the envelope encryption setting, if the AE scheme used to encrypt the premium content with the document key does not include a key commitment, then malicious publishers can display different contents to different authorizers: prepare multiple document keys and a ciphertext which decrypts to different plaintexts under those keys; place the different document keys in different document crypts; when an authorizer decrypts its document crypt, it will receive its own document key, and therefore will see its own view of the decrypted premium content.

Initially, SwG was designed to use an AE scheme which did not have a key commitment. This issue was caught before launch and fixed by including a key commitment.

3 Authenticated Encryption and Key Commitment

3.1 Notation and Concepts

The set of strings of length not greater than *x* bits is $\{0,1\}^{\leq x}$, and the set of strings of arbitrary length is $\{0,1\}^*$. Unless specified otherwise, all sets are subsets of $\{0,1\}^*$. If $X, Y \in \{0,1\}^*$, then |X| is the length of *X*, and $X \parallel Y$ and *XY* denote the concatenation of *X* and *Y*.

An adversary **A** is an algorithm which interacts with an oracle *O*. Let $\mathbf{A}^O = 1$ be the event that **A** outputs 1 when

interacting with O, then define

$$\Delta_{\mathbf{A}}(f;g) := \left| \mathbf{P} \left[\mathbf{A}^{f} = 1 \right] - \mathbf{P} \left[\mathbf{A}^{g} = 1 \right] \right|, \qquad (1)$$

which is the advantage of **A** in distinguishing *f* from *g*, where *f* and *g* are viewed as random variables. The notation can be extended to multiple oracles by setting $O = (O_1, ..., O_l)$.

We assume that all keyed functions do not change their output length under different keys, that is, $|F_K(X)|$ is the same for all $K \in K$. Given a keyed function F, define $\$_F$ to be the algorithm which, given X as input, outputs a string chosen uniformly at random from the set of strings of length $|F_K(X)|$ for any key K. When given the same input, $\$_F$ returns the same output. Often $\$_F$ is called a *random oracle*.

3.2 Authenticated Encryption Schemes

Authenticated encryption with associated data, which we call AE, consists of stateless, deterministic encryption (Enc) and decryption (Dec) algorithms, where decryption may output either plaintext or a single, pre-defined error symbol:

$$Enc: K \times N \times A \times M \to C, \qquad (2)$$

$$\mathsf{Dec}:\mathsf{K}\times\mathsf{N}\times\mathsf{A}\times\mathsf{C}\to\mathsf{M}\cup\{\bot\}\,,\tag{3}$$

with K the keys, N the nonces, A the associated data, M the messages, C the ciphertexts, and \perp an error symbol not contained in M, which represents verification failure. It must be the case that for all $K \in K$, $N \in N$, $A \in A$, $M \in M$,

$$\mathsf{Dec}(K, N, A, \mathsf{Enc}(K, N, A, M)) = M \quad . \tag{4}$$

Let $\Pi_K = (Enc_K, Dec_K)$ be an AE scheme using key K. Let $\Pi^{\$} := (\$_{Enc}, \bot)$ be an 'idealized' AE scheme with the same interface as Π , where $\$_{Enc}$ outputs uniform random strings and \bot only outputs \bot ; let $\Pi_1^{\$}, \Pi_2^{\$}, \ldots$ denote independent, idealized copies. Then the multi-key AE advantage of adversary **A** against Π is

$$\mu - \mathsf{AE}_{\Pi}(\mathbf{A}) := \mathop{\Delta}_{\mathbf{A}} \left(\Pi_{K_1}, \Pi_{K_2}, \dots, \Pi_{K_{\mu}}; \Pi_1^{\$}, \Pi_2^{\$}, \dots, \Pi_{\mu}^{\$} \right),$$
(5)

where K_1, \ldots, K_{μ} are chosen independently and uniformly at random, and **A** is *nonce-respecting*, meaning **A** never queries the same nonce twice to Enc. Nonces may be repeated with Dec. Furthermore, **A** cannot use the output of an O_1^N query as the input to an O_2^N with the same nonce N.

3.3 AE Key Commitment Definition

Key committing AE schemes are 'collision resistant' in the sense that it is computationally difficult to find two keys which either encrypt two plaintexts to the same ciphertext, or, equivalently, decrypt the same ciphertext to two plaintexts.

We follow Farshim et al.'s [FOR17] formalization ('CROB'). Since we focus on concrete bounds, we only

define an adversary's advantage in breaking an AE scheme's key commitment and refrain from defining when a scheme 'commits to the key'. Our results allow users to pick parameters according to their security needs.

Definition 1 (Key Commitment Advantage). Let $\Pi = (\text{Enc}, \text{Dec})$ denote an AE scheme. Let **A** be an adversary interacting with Π ; let Q_1, Q_2, \ldots denote the sequence of queries **A** makes to either Enc or Dec, where $Q_i = (K_i, N_i, A_i, M_i, C_i)$ and $\text{Enc}(K_i, N_i, A_i, M_i) = C_i$ or $\text{Dec}(K_i, N_i, A_i, C_i) = M_i$. Then **A**'s *q*-KC advantage against Π is the probability that there are two queries Q_i and Q_j where $K_i \neq K_j, N_i = N_j, C_i = C_j \neq \bot$, $M_i \neq \bot, M_j \neq \bot$, and $i, j \leq q$.

3.4 Absence of Key Commitment in AE schemes

We show that several commonly used AE schemes AES-GCM, ChaCha20Poly1305, AES-GCM-SIV and OCB3 do not commit to their keys. This property has been noted before for AES-GCM and ChaCha20Poly1305 [LGR21]. Our attacks not only confirm that key commitment does not follow from the usual AE security properties, but also that protecting against key commitment must be a conscious choice since some of the most commonly used AE schemes do not guarantee it.

Apart from OCB, all these schemes produce ciphertext by generating a (pseudorandom) key stream and XORing it with the plaintext. Two different keys K_1, K_2 produce different key streams S_1, S_2 , and for a given ciphertext *C* this decrypts to $M_1 = S_1 + C$ and $M_2 = S_2 + C$. To mount a successful attack, we have to ensure that the given *C* and authentication tag *T* are valid so authentication passes.

We implemented the attacks on GCM-SIV and OCB3, publicly available at https://github.com/kste/ keycommitment. Solving these system of equations is very efficient and only takes \approx 1 second using Sage 9.0 on an Intel Xeon(R) W-2135 CPU @ 3.70GHz.

3.4.1 Polynomial MAC based schemes

We generalize Dodis et al.'s [DGRW18] AES-GCM attack to schemes which compute a polynomial MAC over the ciphertext, like ChaCha20Poly1305. The general construction we consider is as follows:

- 1. Derive two keys (r_1, s_1) from K_1 (resp. (r_2, s_2) from K_2).
- 2. Split the ciphertext in blocks $C[1], \ldots, C[m]$.

3. Compute the tag as $T = s_1 + \sum_{i=1}^{m} C[i] \cdot r_1^{m-i}$, where addition and multiplication are done over a finite field.

To generate valid tags with such an authentication scheme, we have to ensure that the given ciphertext leads to the same tag being computed under K_1 and K_2 . We fix all ciphertext

blocks apart from a single block C[j], which gives us the following equation:

$$s_{1} + C[j] \cdot r_{1}^{m-j} + \sum_{i=1, i \neq j}^{m} C[i] \cdot r_{1}^{m-i} =$$

$$s_{2} + C[j] \cdot r_{2}^{m-j} + \sum_{i=1, i \neq j}^{m} C[i] \cdot r_{2}^{m-i}.$$
(6)

All the variables here are known to the adversary, therefore this equation can be rearranged (note that we here assume that this is a finite field of characteristic 2 as is the case in most schemes used in practice) to isolate C[j]

$$C[j] \cdot r_1^{m-j} + C[j] \cdot r_2^{m-j} = s_1 + s_2 + \sum_{i=1, i \neq j}^{m} C[i] \cdot r_1^{m-i} + C[i] \cdot r_2^{m-i}.$$

$$C[j] \cdot (r_1^{m-j} + r_2^{m-j}) = s_1 + s_2 + \sum_{i=1, i \neq j}^{m} C[i] \cdot r_1^{m-i} + C[i] \cdot r_2^{m-i}.$$

$$C[j] = (r_1^{m-j} + r_2^{m-j})^{-1} \cdot (s_1 + s_2 + \sum_{i=1, i \neq j}^{m} C[i] \cdot r_1^{m-i} + C[i] \cdot r_2^{m-i}),$$
(9)

which fully determines C and T. In the case of ChaCha20Poly1305, additional restrictions have to be fulfilled and we refer the reader to [LGR21] for a detailed description on how to handle those.

Instead of computing the polynomial MAC over the ciphertext, AES-GCM-SIV computes it over the plaintext, which is then XORed with the nonce and encrypted to get the tag T (see [GLL19]). T is then further used as the first counter block for encryption. In this case we will first pick T, which fixes the corresponding key streams S_1, S_2 . Next, we decrypt the tag with K_1, K_2 and XOR the nonce to obtain T_1 and T_2 :

$$T_1 = \sum_{i=1}^m M_1[i] \cdot r_1^{m-i}$$
 and $T_2 = \sum_{i=1}^m M_2[i] \cdot r_2^{m-i}$. (10)

Additionally, we have the condition that the ciphertext should be equal after adding the key streams, therefore we get m equations of the form

$$M_{1}[1] + S_{1}[1] = M_{2}[1] + S_{2}[1]$$

$$M_{1}[2] + S_{1}[2] = M_{2}[2] + S_{2}[2]$$

$$\vdots$$

$$M_{1}[m] + S_{1}[m] = M_{2}[m] + S_{2}[m].$$
(11)

In total this gives us m + 2 linear equations in 2m variables (the plaintext blocks), which we can find a solution for if m > 1. In general this still gives us a lot of freedom in the message blocks as for longer messages we can fix parts and still find a solution to the system of linear equations.

3.4.2 OCB3

As a final example we consider OCB3 [KR14], which does not follow the paradigm of creating a key stream and is therefore a particularly interesting case. It is also one of the most efficient AE schemes and has become popular in the variant θ CB using a tweakable block cipher. For example Deoxys [JNP15] from the final CAESAR portfolio uses a similar mode and several candidates in the ongoing NIST Lightweight Competition are based on it.

We describe the OCB mode of operation [KR14, Rog04, RBB03]. We do not include associated data as we do not need it for the OCB attacks. The reference used for the figure, pseudocode, and notation below is from [RBB03]. Let $E: K \times \{0,1\}^n \rightarrow \{0,1\}^n$ be a block cipher and let τ denote the tag length, which is an integer between 0 and *n*. Let $\gamma_1, \gamma_2, \ldots$ be constants. The full paper [ADG⁺20] contains a pseudocode description of OCB encryption with an accompanying diagram.

Algorithm 1: $OCB_K(N, M)$ **Input:** $K \in \{0,1\}^n$, $M \in \{0,1\}^*$ **Output:** $C \in \{0, 1\}^*$ 1 $M[1]M[2]\cdots M[m] \stackrel{n}{\leftarrow} M$ 2 $L \leftarrow E_K(0^n)$ 3 $R \leftarrow E_K(N \oplus L)$ 4 for i = 1 to m do 5 | $Z[i] = \gamma_i \cdot L \oplus R$ 6 end 7 for i = 1 to m do $C[i] \leftarrow E_K(M[i] \oplus Z[i]) \oplus Z[i]$ 9 end 10 $X[m] \leftarrow \operatorname{len}_n(M[m]) \oplus L \cdot \mathbf{x}^{-1} \oplus Z[m]$ 11 $Y[m] \leftarrow E_K(X[m])$ 12 $C[m] \leftarrow Y[m] \oplus M[m]$ 13 Checksum $\leftarrow M[1] \oplus \cdots \oplus M[m-1] \oplus C[m]0^{*n} \oplus Y[m]$ 14 $T \leftarrow \mathsf{msb}_{\tau} (E_K(\mathsf{Checksum} \oplus Z[m]))$ 15 return $C[1] \cdots C[m]T$

The tag is computed as a simple checksum which is then encrypted. For the attack we can start with a similar approach to AES-GCM-SIV and will first fix the tag T and the message length m in order to be able to compute all the mask values Z. We can then decrypt the tag under the two keys and apply the mask which gives us

$$T_1 = \sum_{i=1}^m M_1[i]$$
 and $T_2 = \sum_{i=1}^m M_2[i]$. (12)

Each message block M[i] is encrypted as $C[i] = E_K(M[i] \oplus Z[i]) \oplus Z[i] = E_{K,Z[i]}(M[i])$ for some mask values Z[i] (the concrete values for Z[i] are not important for the attack here, and therefore it can also be instantiated with a tweakable

block cipher). Hence we get equations of the form

$$E_{K_{1},Z[1]}(M_{1}[1]) = E_{K_{2},Z[1]}(M_{2}[1])$$

$$E_{K_{1},Z[2]}(M_{1}[2]) = E_{K_{2},Z[2]}(M_{2}[2])$$

$$\vdots$$

$$E_{K_{1},Z[m]}(M_{1}[m]) = E_{K_{2},Z[m]}(M_{2}[m]),$$
(13)

if we want to have the same ciphertext. However as these equations are non-linear the approach used for AES-GCM-SIV can not work here.

The total message length is *m*, and we will now split the message blocks up into t + 1 blocks which we will need to control for the attack, and m - t - 1 blocks for the actual message content. As a first step, we will ensure that T_1 is correct, by adding a message block $M_1[m-t] = T_1 \oplus \sum_{i=1}^{m-t-1} M_1[i]$.

As long as the remaining blocks after index m - t are $\sum_{i=m-t+1}^{m} M_1[i] = 0$ we get the correct tag T in the end for M_1 . To get the correct T_2 we can do the following:

• Generate two sets of messages A_0, A_1 of size t, where $\forall a \in A_0, a = 0$ and $\forall a \in A_1, a = 1$. We require here that t is even, in order to have a checksum of 0.

• We encrypt those messages with K_1 , decrypt them with K_2 and add them pairwise to obtain the values

$$\begin{split} \gamma_{j}[i+1] &= \\ E_{K_{2},Z[m-t+2i+1]}^{-1}(E_{K_{1},Z[m-t+2i+1]}(A_{j}[2i+1])) + \\ E_{K_{2},Z[m-t+2(i+1)]}^{-1}(E_{K_{1},Z[m-t+2(i+1)]}(A_{j}[2(i+1)])), \\ \forall i, j: 0 \leq i < t/2, j \in \{0,1\}. \end{split}$$
(14)

• The next step is to find values $x_i \in \{0, 1\}$, such that

$$\gamma_{x_1}[1] + \ldots + \gamma_{x_{t/2}}[t/2] = T_2 + \sum_{i=1}^{m-t-1} M_2[i].$$
 (15)

If we can find such values, then this will give us the correct tag for T_2 .

• We can rewrite this equation to

$$\sum_{i=1}^{t/2} \gamma_1[i] x_i + \gamma_2[i] (1-x_i) = T_2 + \sum_{i=1}^{m-t} M_2[i].$$
(16)

• In order to solve this equation, we introduce a new variable \overline{x} and denote X[j] as the *j*th bit of *X*. This gives us the following system of linear equations over \mathbb{F}_2

$$\sum_{i=1}^{t/2} \gamma_1[i][j]x_i + \gamma_2[i][j]\overline{x}_i = (T_2 + \sum_{i=1}^{m-t} M_2[i])[j]. \quad 1 \le j \le b$$
$$x_i + \overline{x}_i = 1 \quad 1 \le i \le t/2.$$
(17)

Here, *b* is the blocksize of *E*. This gives us t/2 + b equations in 2*b* unknowns, therefore if we set t/2 > b + 1 we get a solution with a probability > 0.5.

• Finally, we set

$$M_1[m-t+i] = \begin{cases} 0, \text{ if } x_{\lfloor i/2 \rfloor} = 1\\ 1, \text{ if } \overline{x}_{\lfloor i/2 \rfloor} = 1 \end{cases} \qquad 1 \le i \le t, \qquad (18)$$

and compute the corresponding values for M_2 . This guarantees that both M_1, M_2 will give us the correct tag T.

4 Creating Meaningful Plaintexts

In the settings discussed in Section 2 the adversary seeks a single ciphertext *C* and two keys K_1 and K_2 such that $Dec(K_1,C) = P_1$ and $Dec(K_2,C) = P_2$ are *meaningful* messages in the relevant setting — we call such a ciphertext *ambiguous*. Although we have demonstrated how to generate ambiguous ciphertext, ensuring it decrypts to meaningful plaintext requires controlling bits in the resulting plaintexts.

In this section we demonstrate how to construct ambiguous ciphertext which decrypts to different valid files, potentially satisfying different formats. Crafting ambiguous ciphertext requires understanding file format characteristics and how they relate to each other, to satisfy the constraints imposed by the cryptographic attacks. Below we discuss those constraints, followed by a discussion of file format characteristics, and how to structure the files.

4.1 Cryptographic Attack Constraints

Inclusion of random blocks to repair the tag. As discussed in Section 3.4, for AES-GCM and ChaCha20Poly1305 we need a single block fixed in both P_1 and P_2 at the same position to *repair* the tag, while for AES-GCM-SIV this will typically require 2 controlled blocks. For OCB we need on average b + 1 blocks where b is the blocksize of the block cipher used.

Computational impact of fixing bits in the plaintext. The plaintexts P_1 and P_2 must satisfy $C = P_1 \oplus S_1 = P_2 \oplus S_2$, where S_1, S_2 are known to the adversary. Fixing a single bit in P_1 determines the corresponding bit in C, resp. P_2 .

If we want to set a bit position in P_1 and have no requirement on that same bit in P_2 , then we can just do so. However, controlling the same bit position in both P_1 and P_2 , requires finding a collision in the key streams S_1 and S_2 at this position. See Figure 1 for an example.

OCB works on 16-byte blocks, therefore if we have conditions in both P_1 and P_2 which fall into the same 16-byte block this will also require brute-force to find the keys which can fulfill these conditions simultaneously.

File formats will impose constraints on how our target plaintexts P_1 and P_2 must be encoded and structured, and if there is significant overlap in the bit positions of the constraints in P_1 and P_2 — the red bits of Figure 1 — then the cryptographic

$$P_1$$
 1010.....10101010..01

 $\oplus S_1$
 G
 C
 P_2
 $\oplus S_2$
 P_2
 011110101001011....

Figure 1: Example of constructing two plaintexts P_1 , P_2 from the generated key streams S_1 , S_2 and the conditions on the single bits. The keystreams are fixed and the adversary can choose the ciphertext *C* to determine the plaintexts. A "?" denotes a bit that can be freely chosen by the adversary, a "." that the bit can be any value in the plaintext, and "1", "0" that the bit should have this value. In this example the conditions on the first 4 bits (red), would have to be fulfilled by finding the two key stream S_1, S_2 , while all the other conditions can simply be solved by choosing the corresponding bits in *C*.

attacks become infeasible. Therefore, we need to minimize the overlap in the constraints imposed by the file formats.

4.2 Binary versus near polyglots

Overlap in the plaintexts is not necessary if the 2 file formats combined in the same ambiguous ciphertext can start at different offsets and leave enough place for each other — in this case, the two formats could co-exist in plaintexts in a single *binary polyglot* file.

Some combinations of file formats might not be able to coexist in a single file, and would require, for example, changing a few bytes in the file header. We use the term *near polyglot* to describe a pair of files, potentially satisfying different formats, which differ in a few bytes. We call the bytes where the files differ their *overlap*.

From a binary polyglot or from a near polyglot and its overlap, one can create an ambiguous ciphertext by keeping track of the ranges of the file that belong to which format, encrypting each set of ranges separately and combining them in a single file.

There are many file formats with their own requirements and restrictions, but we found more than 280 working combinations of formats without overlap, and more than 50 with overlap — in reasonable duration of bruteforcing.

4.3 File Format Characteristics

In this section, we introduce the aspects of file formats that are important in generating binary polyglots and near polyglots. We refer to [fil] for a description of the file formats referenced below.

Enforced offset Most formats require files structure to start at offset zero, but some formats allow files structure to start

at any offset. Pure compressors — software which compress one block of data with no notion of file such as Bzip2, Gzip or XZ — typically start at offset zero, as does storage software such as TAR or Unix Archive. Typically, archive formats such as ZIP, RAR, 7z or Arj and flexible web-oriented formats such as Html and PHP allow files structure to start at any offset.

Pre-cavity Some formats start with a cavity that can hold any content. This could be by design, as with the raw dump of sectors of an ISO image, or by courtesy, as for DICOM or PDF, or by abuse, such as archiving a null-named file with TAR or overwriting the deprecated DOS header of a Portable Executable.

Appended data Once a parser has determined that a file is complete, any data appended to the rest of the file is typically ignored. Most file formats have one or more ways of determining whether a file is complete:

• The file size or the number of elements is declared in advance, such as in RIFF or Java Class.

• The format has a terminator or footer to declare that the file structure is valid or that it should not be parsed any further. For example, the terminator could be the last element with a specific bit set, or any element with its pointer to the next element set to null. Some formats like XZ actively check that the file ends with its footer, but in practice, most parsers process the file until a terminator is encountered and all subsequent data is ignored.

• It is also possible to force the parser to terminate, for example by exhausting a recursion limit by triggering an infinite recursion on purpose.

• If the previous conditions are not met but at some point, enough elements have been correctly parsed in the file to declare it valid, the parser might consider it valid and ignore any further missing or invalid data. Typically, truncating the terminator is silently ignored.

Parasite Most file formats allow for *parasitic data* that is left as-is and not parsed:

• Archive formats are like a stack of labelled storage boxes (cf. Figure 2). To add parasitic data to such a file, just store it, i.e. keep as-is without any compression (see Figure 3). Optionally prevent the newly added file to show like the other ones in the archive listing, by for example corrupting a check-sum or giving it a null name. Note that some archive formats like XZ always process the data with some light compression, and therefore modify data even at their lowest compression level, but often they implement storage without any form of processing.

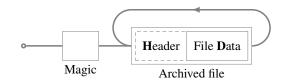


Figure 2: Layout of an archive format (like AR).

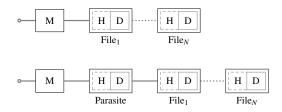


Figure 3: Adding parasitic data to an archive format (like Figure 2).

 Sequence-based formats are like trains: one locomotive for the header, and one or several wagons for the chunks(cf. Figure 4). To add anything in that train, just load your goods on another wagon, and insert it in the train at any wagon boundary(see Figure 5). For such formats, use a comment/junk block. While a comment is typically expected to be text, short and unique, such chunks can in practice contain anything, with length which only limitation is how it is stored, and be repeated: parsers just treat comments as data to ignore, they do not count them or check their contents. If the format does not have such a kind of element, it is still possible to rely on redundant or unused element, such as an extra ILDA palette, a picture in an RTF, or just a block of data in PDF. These chunks typically declare their type and size before their data - pre-wrapping - and occasionally store some extra information — post-wrapping — after their data such as CRC, size (redundantly for error detection), chunk terminator (see Figure 6). In some cases such as inline comments or unused functions in PostScript, the data still has to follow some minor requirements, such as no newline characters or balanced parenthesis.

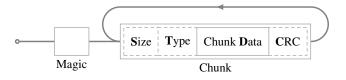


Figure 4: Layout of a sequence format (like PNG).

• Some formats such as WAD or ICO are like books. They have at the start a table of contents that points to each chapter. If you just add more pages, just update the indexes in the table of contents. Some formats such as TIFF or BMP are like towed dinghies, where a tugboat just has a rope - a pointer - to the next boat, and each boat is linked to the next by another

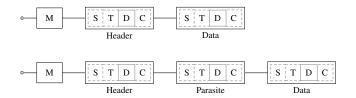


Figure 5: Adding parasitic data to a sequence format (like Figure 4).

pre wrap.	pre align.	data	pre wrap. (parasite)	post align.	post wrap.
-----------	------------	------	-------------------------	-------------	------------

Figure 6: Generic layout of a parasitic chunk.

rope. If you want to carry more, just put something between two boats, and make the rope longer. In practice, you can for example make some space that will be ignored by moving format data further and adjusting all pointers accordingly (see Figure 7).

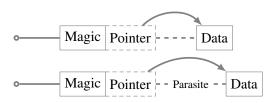


Figure 7: Adding parasitic data to a pointer-based format.

Stopping parsers The parasite payload might be executed but some trailing bytes might still be executed. It might be better or even required to break out of the hosting format (JavaScript) or to terminate parsing forcibly with some specific keyword in Ruby __END__ or PostScript stop or some tricks such as forcing recursion and exhausting the parser.

Wrappending Some formats do not tolerate appended data as they parse specific structures until the end of a file, but it is still possible to add a trailing structure wrapping a parasite, as most format structures are declared before the data they contain. Such appended data wrapped in a structure we call *wrappended*.

Wrappending needs to be used if a format that does not tolerate appended data is used as a parasite into another one, such as DICOM/PNG polyglots: PNG starts at offset zero, DICOM at 128, so DICOM is a parasite of PNG, yet DICOM does not tolerate appended data, so the body of the PNG cannot be just following the DICOM parasite.

4.4 Polyglot combination strategies

Knowing the typical characteristics of file formats, we can infer the following strategies to create a file valid according to more than one format:

• Combining a format that starts with a cavity and another format that tolerates appended or wrappended data. The cavity should be big enough so that the other payload fits.

• Appending to a format tolerating appended — or wrappended — data another format that is valid at a far enough offset, after the first payload. This means that the feasibility depends on the size of the first file.

• Inserting a format valid at a far enough offset as a parasite inside another format. A chunk of it must be able to fit all the parasite. Otherwise, it may be possible to split the parasite in several pieces, making it a zipper: the pieces of each format are parasites to the other.

Zippers Some formats like GIF start at offset zero and only tolerate parasites of limited length, as the comment length is encoded as a single byte — limited to 255 — which is likely too small to contain a complete payload. A workaround for that is to split the parasite payload in headers and parasite declaration, so that the body of the host itself is a parasite to the hosted file.

Therefore, both payloads' bodies are parasite to each other. They both set up the structure to tolerate the other's body, exactly like the teeth of each side of a zipper embrace the other side's teeth. This can be also extended to more than one body, for example like splitting a JPEG image into hundreds of scans — as opposed to the typical 1-6 — so that each of them is small enough to fit in a parasite.

4.4.1 Binary polyglots

We see that it is usually possible for two different formats to coexist in the same file without any overlap, therefore we can avoid the computational costs associated with overlap discussed in Section 4.1. In practice, few formats — two to our knowledge: ID3v1 and XZ — cannot be made to coexist with any other format: they enforce parsing at offset zero, actively enforce a footer preventing appended data, and prevent any form of parasite.

Binary polyglot files are instant to make, even generically: some data has to be moved around, and some counters, pointers or checksums have to be updated. Our tool³ takes two input files, identifies the supported file formats, then tries different layouts and generates the final binary polyglot file.

We could take the next PDF article that you would want to open, combine it with malware — even without the source — and turn it into a standard PDF that once encrypted with

³redactedforanonymity

the right key and then decrypted with another given key (both known in advance), will result in the original malware.

It is easy to turn such a binary polyglot file into two valid plaintexts that will be combined as the same ciphertext, using the offsets where the file contents change side, and each side does not depend on the contents of the other one (except checksums of parasite chunks). It is like slicing two sausages at the same locations and mixing their contents.

4.5 Crypto-polyglots

As mentioned before, near polyglots are invalid binary polyglots with interchangeable, overlapping data. The file type changes depending upon which overlapping data is put in the file. When the data is exchanged via a cryptographic operation, we call these *crypto-polyglots*: files which are one cryptographic step away from each other.⁴.

Each format has its own length requirements to declare its type, header and declare a parasite (see Table 1). We only need to deal with the minimum overlap of both formats; for example, PE/JP2 ambiguous ciphertexts only have 2 bytes of overlap, as PE requires 2 bytes of overlap even though JP2 requires 40.

Dodis et al. [DGRW18] create an ambiguous ciphertext using a JPEG-BMP near polyglot, which has 6 bytes of overlap. We show in the full paper [ADG⁺20] that we can combine most formats with PostScript with one byte of overlap at best — otherwise 3 bytes. We also combined most formats with Portable Executables with 2 bytes of overlap, and reduced the overlap with JPEG files to 4 bytes.

Using twice the same format cancels this advantage, so it is only possible for formats that can start at variable offset and make several instances of the same format coexist in the same file.

Any formats requiring no controlled offset at zero can also be combined with itself or another format, such as archives like 7zip, Arj, Rar, Zip and cavities like Dicom, Iso, PDF.

Note that, since the two payloads of an ambiguous ciphertext are not simultaneously in the clear, crypto-polyglots are useful to bypass blacklisting and scanning: the malicious payload is out of reach when the clean one is in clear.

4.5.1 Tag correction

In the case of AES-GCM, one block needs to be used to correct the authentication tag (see Section 4.1), respectively more blocks are required for AES-GCM-SIV and OCB. In practice, most formats support appended data, so just appending the extra block(s) is enough. For the few formats that do not tolerate appended data, wrappending, increasing the size of the internal parasite, or using a small space of a cavity are effective solutions. They all depend on the formats combination used in the file.

4.6 An Example Attack Scenario

Consider the scenario described in Section 2, Subscribe with Google, but assume that the encryption scheme did not use a key commitment. A malicious publisher wishing to exploit the setting would want to display different premium content to their premium users versus, for example, the search indexer — perhaps to undermine the search indexer, or if the publisher were compromised, then to display malicious content to the premium users while minimizing detection.

To do so, the publisher would need to put two HTML payloads in the same file, interleaved with comment declarations. The layout of the generated ambiguous file is as follows :

```
<!--[cut 1]-->
[payload1]
<!--[cut 2]-->
[payload2]
<!--
[padding]
[tag correction]</pre>
```

Each payload will be commented out from the other. Given the ambiguous file, the publisher creates a ciphertext which when decrypted under one key will display only one payload and garbled data for the other payload, the latter of which is commented out. This is easy for the publisher to do as they generate the keys used for encryption (see Section 2).

There's a risk that encrypted content accidentally instantiates a comment closing --> statement, in which case generating the file again with a different nonce should do the trick.

The four first characters <!-- may show up as garbage once encrypted, but it's easy to hide them or make them disappear with CSS or Javascript, for example with this script :

```
<div id='mypage'>
Hello World!
</div>
<script language=javascript
type="text/javascript">
document.documentElement.innerHTML =
    document.getElementById('mypage').innerHTML;
```

</script>

The full paper [ADG⁺20] shows an example ambiguous HTML file, and its two different decryptions. The ambiguous HTML file was generated with our htmhtm.py tool; see https://github.com/corkami/mitra/blob/ master/utils/extra/htmhtm.md for the tools and an explanation for how to generate our examples.

⁴This concept is not limited to ambiguous ciphertexts : for example, the two files of a hash collision pair (see [Alba]), or a file changing its type via encryption (see [AA14])

	2	-		8		9		12		1	6		20	
PS	S PE	JPG	Flac	: MP4 [Tiff	Flv	V	Vad Wasm	В	pg Gif	Nes	Png	Riff Id3	v2
23	26	28	;	32	34	36	5	40		64	68	94	112	132
Rtf	Bmp	Cpio	Ogg	Ilda	Psd	Ca	b	Jp2 PcapN	lg	Elf	Ar	Pcap	Ico	Icc

Table 1: Required amount of controlled bytes at offset zero (best cases).

5 Adding Key Commitment to AE

5.1 Hash Function Use in Prior Work

Recall that key committing AE schemes (Enc, Dec) need to be collision resistant, that is, it should be difficult to find two inputs X = (K, N, A, M) and X' = (K', N', A', M') such that Enc(X) = Enc(X'). As we discuss below, all prior work relies on schemes which explicitly or implicitly contain hash functions to achieve collision resistance.

Farshim et al. [FOR17], the first to study key commitment which they call "robustness", propose generic composition — like encrypt-then-MAC [BN08] — which send either the entire message or ciphertext into a collision-resistant pseudorandom function (PRF). As a practical instantiation, they propose using a hash function with a key, for example HMAC [BCK96] or KMAC [NIS16].

Grubbs et al. [GLR17a] design *compactly committing* AE, where a small portion of the ciphertext commits to the message. Due to differences in security definitions, GLR's compactly committing AE does not formally guarantee FOR's robustness, yet GLR need collision resistance and, like FOR, they propose using collision resistant PRFs which process the entire message or ciphertext.

Dodis et al. [DGRW18] design *encryptment* schemes, which they propose as a building block to achieve robust or compactly committing AE. Their schemes are more efficient than FOR and GLR's, yet they still need to process the message through a hash function, and even prove that block cipher-based encryptment schemes cannot be more efficient than hash functions. They also conjecture that block cipher-based key robust schemes as defined by FOR cannot be more efficient than hash functions.

There are two drawbacks to these approaches:

1. Since commonly used AE algorithms like AES-GCM and ChaCha20Poly1305 do not follow the above hash-based designs, avoiding attacks requires using less widely deployed algorithms, or entirely new ones.

2. The performance of hash-based designs is limited by the fact that commonly used hash functions are serial, whereas widely used AE schemes are parallelizable. This becomes an issue when the message or ciphertext is large, and in fact led Facebook Messenger to rely on AES-GCM to encrypt message attachments, exposing the application to attack [DGRW18].

Ideally, a solution would require minimal changes to widely deployed, highly efficient AE schemes like AES-GCM.

5.2 Overview of Our Solutions

The message or ciphertext does not need to be processed as in a hash-based design: if the ciphertext contains a commitment to just the key, verified during decryption, then the adversary cannot generate ciphertext valid under two keys. We propose the following:

Padding Fix⁵. Let *X* denote an ℓ -bit string of 0's. Prepend *X* to the message *M* for each encryption, Enc(K, N, A, X || M), and check for the presence of *X* at the start of the message after decryption; decryption fails if *X* is not present. This solution is not generic, and must be analyzed per scheme. Furthermore, it is implicitly assumed that X || M is a legitimate input to Enc, i.e., that it is still shorter than the longest legitimate message.

Generic solution. Given a key *K*, derive an encryption key and a commitment using collision-resistant PRFs: $K_{enc} = F_{enc}(K)$ and $K_{com} = F_{com}(K)$. The ciphertext is a combination of the normal ciphertext computed with K_{enc} and Enc, and K_{com} : (Enc(K_{enc}, N, A, M), K_{com}). A nonce *N'* can be used to compute $K_{enc} = F_{enc}(K, N')$ or $K_{com} = F_{com}(K, N')$. The presence or absence of *N'* to derive K_{enc} and K_{com} results in four constructions named in Table 2.

5.3 Padding Fix

Our padding solution $\mathsf{Pad}_{\ell}\Pi = (\mathsf{Pad}_{\ell}\Pi^{\mathsf{Enc}}, \mathsf{Pad}_{\ell}\Pi^{\mathsf{Dec}})$ for some predetermined integer $\ell > 0$ and AE scheme $\Pi =$ (Enc, Dec) is algorithmically described in the full paper [ADG⁺20]. We discuss the security of $\mathsf{Pad}_{\ell}\Pi$ when Π is instantiated with 96-bit-nonce AES-GCM and ChaCha20Poly1305, followed by performance considerations.

AE Security. Since the padding fix uses the underlying AE scheme in a black-box manner, conventional AE security follows immediately. Note that the AE security bounds change since the plaintext length increases by ℓ bits. However, for all practical values of ℓ , e.g. one or two block lengths, the difference is negligible.

⁵Similar solution also proposed by Krawczyk [Kra19, Section 3.1.1]

Key Commitment Security. An ideal cipher is a random variable chosen uniformly at random from the set of all block ciphers with interface $K \times X \to X$

Theorem 1. Let Π denote GCM with 96-bit nonces using ideal cipher π : $K \times X \to X$ as an idealization of AES. Assume that $\ell < 128 \cdot (2^{32} - 2)$, so that the ℓ -bit padding does not violate GCM's message length constraint. Consider an adversary **A** with access to π . Then **A**'s q-KC advantage against Pad $_{\ell}\Pi$ is at most $(q+p)^2/2^{\ell}$, where **A** makes at most p queries to π .

The proof is in the full paper [ADG⁺20]. We recommend ℓ to be shorter than $4 \cdot 128 = 512$ bits, or four blocks, as anything longer would exceed 256 bit security.

Theorem 2. Let Π denote ChaCha20Poly1305 using ideal random function $\rho : \{0,1\}^{256} \times \{0,1\}^{32} \times \{0,1\}^{96} \rightarrow \{0,1\}^{512}$ as an idealization of the ChaCha20 block function. Consider an adversary **A** with access to ρ . Then **A**'s q-KC advantage against Pad_l Π is at most $(q+p)^2/2^l$, where **A** makes at most p queries to ρ .

Analysis of ChaCha20Poly1305 is similar to AES-GCM since ChaCha20Poly1305 uses CTR mode (see the full paper [ADG⁺20] for a pseudocode description of ChaCha20Poly1305), but with the ChaCha20 block function instead of AES.

Assumptions on the Underlying Primitives. GLR [GLR17b] and DGRW [DGRW19] justify security assuming either key-dependent message security, related-key security, or by modelling the primitives as ideal. Similarly, our analysis assumes the primitives are ideal.

To build a conventional AE scheme with a block cipher or hash function, it suffices to assume that the underlying primitive behaves like a PRP or PRF when keyed with a uniformly random key unknown to the adversary. In contrast, supporting AE key commitment requires understanding what happens when the adversary can choose the key used in the block cipher or hash function. As a result, practical instantiations require a stronger assumption on the underlying primitives. Since the adversary can choose the key, relatedkey attacks [Bih94] and known-key [KR07] or chosen-key attacks become relevant.

In fact AE schemes might not achieve key commitment when instantiated with *weak* primitives. Take for example HMAC, which is commonly used to build AE with e.g. CTRmode. HMAC does not require a collision resistant hash function, therefore the use of HMAC-SHA-1 could be justified, and it is still used in TLS in practice. However, if an adversary can find a collision efficiently for the hash function it is possible to find two different tags under two different keys to break the key commitment. As chosen-prefix collisions are practical for SHA-1 [LP20], HMAC-SHA1 is insufficient to provide key commitment while this is not the case for HMAC used with a collision resistant hash function.

In particular, the padding fix with AES-GCM assumes an ideal cipher, and therefore raises the following interesting problem: Is it possible to find two keys k_1, k_2 such that $AES_{k_1}(0) = AES_{k_2}(0)$ in less than $\approx 2^{64}$ trials. If the keysize is larger than the blocksize, then such a pair of keys must exist. While there has been some work on the chosen-key setting [FJP13] or using AES in a hashing mode [Sas11], we are not aware of any results on this specific problem.

Performance. The performance overhead of the Padding solution is minimal. Let $T_{GCM}(a, p)$ denote the performance (e.g., in processor cycles, where smaller is better) for AES-GCM encryption with a 128-bit key, over an input with AAD *A* of length *a* blocks and message *M* of length *p* blocks. For convenience, assume that *A* and *M* consist of full 128-bit blocks, and set |A| = 128a and |M| = 128p for some $a \ge 0$, $p \ge 0$.

The performance of the Padding solution is $T_{\text{Pad}_{\ell} GCM}(a, p) = T_{GCM}(a, p + \lceil \ell / 128 \rceil)$. The actual differences depends on factors such as the computing platform, and potentially also the values of *a* and *p*. For example, well aligned buffers may fit better in the caches, and can be accessed more efficiently.

To illustrate, we consider a = 0 (no AAD) and measurement carried out on OpenSSL (version 1.0.2m). This code is optimized to leverage the potential pipelining that the processor can offer. We ran the code on a 7th Generation Intel Core i7-7700 processor ("Kaby Lake"). On this processor, the latency of the AESENC instruction is 4 cycles. Given that AES128 has ten rounds, and accounting for the initial whitening steps, the latency for AES encryption of one block is ~ 41 cycles (the throughput is 10 cycles).

For p = 128 (a 2048 bytes message) and $\ell = 128$, we measured $T'_{\mathsf{Pad}_{\ell} GCM}(0, 128) = 1,739$ cycles and $T_{GCM}(0, 128) = 1,665$ cycles, indicating an overhead of 74 cycles for the Padding solution and relative impact of $\sim 4.4\%$. With p = 127 (a 2032 bytes message), we measured $T'_{\mathsf{Pad}_{\ell} GCM}(0, 128) = 1,665$ cycles and $T_{GCM}(0, 128) = 1,636$ cycles. In this case, The overhead is 29 cycles, and the relative impact is $\sim 1.8\%$. For a longer message we measured $T'_{\mathsf{Pad}_{\ell} GCM}(0, 384) = 4,263$ cycles and $T_{GCM}(0, 384) = 4,203$ cycles, with relative impact of $\sim 1.4\%$.

5.4 Generic Solution

Let $\Pi = (\text{Enc}, \text{Dec})$ be an AE scheme where $K = \{0, 1\}^{\kappa}$ and $N = \{0, 1\}^{\nu}$. We describe the scheme CommitKey Π over Π . Let κ_0 , ν' , *c* be positive integers where, without loss of generality, $\kappa_0 \ge \max(\kappa, c)$. Let

$$F_{\text{enc}}: \{0,1\}^{\kappa_0} \times \{0,1\}^{\leq \nu'} \to \{0,1\}^{\kappa}$$
(19)

$$F_{\text{com}}: \{0,1\}^{\kappa_0} \times \{0,1\}^{\leq \nu'} \to \{0,1\}^c$$
(20)

be independent PRFs. Both schemes use the same key $K \in \{0,1\}^{\kappa_0}$, called the *main key*, but must guarantee that their outputs remain independent.

CommitKey Π has four types, depending on whether a nonce is used in F_{enc} or F_{com} (see Table 2). We describe Type IV in Algorithm 2 and Algorithm 3. The remaining types are described in Appendix B.

Note that CommitKey Π includes a nonce N' in addition to the nonce N used for the underlying AE scheme Π . This is done for backwards compatibility, as Π might already be deployed and re-using Π 's nonce for CommitKey Π might not be feasible. The security requirements for N' and N are the same, so if possible, they can be set to equal each other as long as uniqueness is guaranteed; however care must be taken to ensure the nonces are sufficiently long — |N| and |N'| may not be the same, and depending upon the exact requirements of the application (e.g. N' needs to be generated randomly), one might want a larger |N'|.

Table 2: The four types of key derivation for the generic solution. Each key is either derived with a nonce, or without.

		Λ	com
		fixed	nonce
K	fixed	Type I	Type III
Kenc	nonce	Type II	Type IV

Algorithm 2: CommitKey _{<i>IV</i>} $\Pi^{Enc}(K, N', N, A, M)$
Input: $K \in \{0,1\}^{\kappa_0}, N' \in \{0,1\}^{\nu'}, N \in N, A \in A,$
$M \in M$
Output: $C \in C$, $K_{com} \in \{0, 1\}^{c}$
1 $K_{\text{enc}} \leftarrow F_{\text{enc}}(K, N')$
2 $K_{\text{com}} \leftarrow F_{\text{com}}(K, N')$
$C \leftarrow Enc(K_{\mathrm{enc}}, N, A, M)$
4 return (C, K_{com})

Using the Different CommitKey Π Types. The different CommitKey Π types have different incremental computational and bandwidth overheads over Π ; see Table 3.

Table 3: The overheads compared to Π involved with the different flavors of CommitKey Π , when encrypting or decrypting *q* payloads with the main key *K*.

Туре	Fenc calls	$F_{\rm com}$ calls	Communication
Ι	1	1	С
II	q	1	c + v'
III	1	q	c + v'
IV	q	q	$c + \mathbf{v}'$

Algorithm 3: Comr	nitKey _{IV} Π ^{Dec}	(K, N')	$^{\prime},N,A,0$	$C, K_{\rm com})$
-------------------	---------------------------------------	---------	-------------------	-------------------

Input: $K \in \{0,1\}^{\kappa_0}, N' \in \{0,1\}^{\nu'}, N \in \mathbb{N}, A \in \mathbb{A},$ $C \in \mathbb{C}, K_{\text{com}} \in \{0,1\}^c$ Output: $M \in \mathbb{M} \cup \{\bot\}$ 1 $K'_{\text{com}} \leftarrow F_{\text{com}}(K,N')$ 2 $K'_{\text{enc}} \leftarrow F_{\text{enc}}(K,N')$ 3 $M \leftarrow \text{Dec}(K'_{\text{enc}},N,A,C)$ 4 if $K_{\text{com}} \neq K'_{\text{com}}$ or $M \stackrel{?}{=} \bot$ then return \bot 5 return M

CommitKey Π Type I and type II carry the lowest incremental overheads over Π as they use a fixed key identifier K_{com} . These are useful when leaking an identifier for the key used to produce ciphertext does not violate privacy requirements, for example, when a main key is used for only one session between the communicating parties. Deriving a nonce-dependent K_{com} value, as in Types III and IV, does not leak any key identifiers, but comes at some incremental cost. Deriving a new key for each encryption in Type IV comes with the added benefit of avoiding encryption data limits imposed by the underlying encryption algorithm.

Simple Instantiation of F_{enc} and F_{com} Let $\kappa_0 = \kappa = 256$, assume that $v_1 \le 256$, and set c = 256. Let L_{enc} and L_{com} be fixed labels and define

$$F_{\text{enc}}(K,N) = \text{SHA256}(K \parallel L_{\text{enc}} \parallel N)$$
(21)

$$F_{\text{com}}(K,N) = \text{SHA256}(K \parallel L_{\text{com}} \parallel N)$$
(22)

For concreteness, we give examples of labels L_{enc} and L_{com} in Table 4. The different CommitKeyII types are encoded in the labels L_{enc} , L_{com} . With this choice,

$$|K || L_{\text{enc}} || N | = |K || L_{\text{com}} || N | \le 576 \text{ bits},$$
 (23)

so deriving K_{enc} and K_{com} require for each computation at most two calls to the SHA256 compression function. Furthermore, for Type I, computing K_{enc} and K_{com} invokes the SHA256 compression function only once, and for Type II, computing K_{com} calls the compression function only once (but twice to compute K_{enc}). The full paper [ADG⁺20] demonstrates how to instantiate a Type I key committing AES-GCM.

Key Commitment Security. To meet the CommitKey Π design goal, the PRFs F_{enc} and F_{com} must be collision-resistant (24); our instantiation achieves collision-resistance with SHA256. Furthermore, *c* should be large enough to make brute-force collision search impractical.

Claim 1. If adversary **A** produces a winning tuple (N,A,C,T,K_{com}) for keys $K_1 \neq K_2$, then **A** has found a collision (on K_{com}), i.e.,

$$F_{com}(K_1, N) = F_{com}(K_2, N).$$
 (24)

Table 4: Sample labels for use in our instantiation of F_{enc} and F_{com} . Define some fixed label L0 of length 48 bits; for example L0 = 0x436f6d6d6974, which is Commit in hexadecimal notation.

Туре	Lenc	L _{com}
Ι	$L0 \parallel 0x01 \parallel 0x01$	$L0 \parallel 0x01 \parallel 0x02$
II	$L0 \parallel 0x02 \parallel 0x01$	$L0 \parallel 0x02 \parallel 0x02$
III	$L0 \parallel 0x03 \parallel 0x01$	$L0 \parallel 0x03 \parallel 0x02$
IV	$L0 \parallel 0x04 \parallel 0x01$	$L0 \parallel 0x04 \parallel 0x02$

Note that the claim holds even if the adversary may freely choose two different nonces N_1 and N_2 as input.

AE Security. Say the PRF's used by CommitKey Π are secure, that is, each PRF output looks uniformly random and independent of other PRF output against computationally bounded adversaries, then:

1. Π is called using K_{enc} , which is uniformly random and independent, hence if Π is a secure AE scheme, then Π 's output maintains confidentiality and integrity, and

2. K_{com} is uniformly random and independent of Π 's output, hence K_{com} does not affect AE security.

As with other generic compositions involving key derivation functions, we can use a straightforward hybrid argument with the result that CommitKey Π preserves Π 's AE security.

We state AE security for CommitKey Π Type IV; Types I, II, III are analogous.

Definition 2. Let $F : K \times X \to Y, F' : K \times X' \to Y'$ be PRFs, then the PRF advantage of adversary **A** against (F, F') is

$$\mathsf{PRF}_{F,F'}(\mathbf{A}) := \mathop{\Delta}\limits_{\mathbf{A}} \left(F_K, F'_K; \$_F, \$_{F'} \right), \tag{25}$$

where K is chosen uniformly at random from K.

Theorem 3 (CommitKey_{IV} Π AE Security). Let **A** be a nonce-respecting AE adversary against CommitKey_{IV} Π making at most q queries with associated data, message, and ciphertext length at most ℓ . Let **B** be a PRF adversary and **C** an AE adversary against Π , then **A**'s multi-key AE advantage with μ instances is

$$\mu - \mathsf{AE}_{\mathsf{CommitKey}_{IV}\Pi}(\mathbf{A}) \leq \mathsf{PRF}_{F_{com},F_{enc}}(\mathbf{B}) + (\mu \cdot q) - \mathsf{AE}_{\Pi}(\mathbf{C}),$$
 (26)

where **B** makes at most q queries to each of its oracles, and **C** makes at most 1 query to each of its oracles with associated data, message, and ciphertext length at most ℓ .

The full paper $[ADG^+20]$ shows how to use the bounds of Theorem 3.

Design rationale and alternatives. We require CommitKeyII to use $\kappa_0 \ge \kappa$ to keep a key hierarchy: the derived encryption keys (K_{enc}) are not longer than the main key. Similarly, we require $\kappa_0 \ge |K_{com}|$ and set K_{com} to be sufficiently long to make brute force collision and pre-image search unfeasible. The power-of-two choice $\kappa_0 = \kappa = c = 256$ seems adequate and convenient. However, it is also reasonable to settle with c = 192 or 160 to reduce the overhead of CommitKeyII encryption.

We point out that defining $F(K,L) = \mathbb{H}(K \parallel L)$ with any NIST standard collision-resistant hash function H, with a sufficiently long digest, is an acceptable choice. This makes it is easy to choose a main key (*K*) of a desired length, and also to truncate the digests to *c* or κ bits, as needed. Note that it is implicitly assumed here that for this usage, \mathbb{H} is invoked with equal-length arguments.

6 Related Work

Other possible techniques to generate polyglots include [Alb15, SBK⁺17, LP20, AAE⁺14, Alba]; these techniques are not generic to all file formats.

Hoang, Krovetz, and Rogaway introduce the concept of "robust AE" (RAE) [HKR15], formalizing one of the strongest types of security that an AE scheme can satisfy. We do not use the term robust in the sense of "robust AE."

Abdalla et al. [ABN10] initiate a provable-security treatment of robust encryption. Canetti et al. [CKVW10] consider "wrong-key detection", which is similar to robustness.

The OPAQUE protocol [JKX18] requires an AE scheme with random key robustness: robustness where the attacker may not choose the two keys under which it finds a collision. An early draft of an OPAQUE protocol RFC describes a way to fix GCM similar to what we propose [Kra19, Section 3.1.1], by appending a constant string to the plaintext. Subsequent drafts of the RFC remove mention of the fix.

Everspaugh et al. [EPRS17] discuss how to securely support key rotation without decryption in key management services via updatable AE; as part of their motivation, they discuss how Amazon and Google perform key rotation. To achieve ciphertext integrity while rekeying, they require the underlying symmetric encryption scheme to be *compactly robust*, where the adversary should not be able to find two keys and two ciphertexts with the same tag.

7 Conclusions

Section 2 demonstrates products and settings where key commitment naturally arises and a lack thereof violates expectations, resulting in attacks. We conclude that key commitment is an important property to consider for AE schemes.

We see that a lack of collision-resistance results in AE schemes' lack of key commitment; the fastest, widely de-

ployed AE schemes are often not collision resistant and are easy to exploit. Adversaries can choose encryption keys as they please, and our automated tools demonstrate how easy it is to generate binary polyglots with a wide variety of file formats.

We also conclude that it is easy to add key commitment via blackbox use of AE schemes. We note that, while the generic solution mainly relies on collision resistance of hash functions, the padding fix does rely on additional assumptions on its underlying primitives.

Acknowledgments

The authors would like to thank Daniel Bleichenbacher for highlighting the impact of binary polyglots, Jean-Philippe Aumasson, Maria Eichlseder and Marc Stevens for helping with crypto-polyglots, Joseph Jaeger and Stefano Tessaro for pointing out an oversight in the key commitment definition, and Peter Valchev and Christoph Kern for their helpful feedback.

This research was partly supported by: NSF-BSF Grant 2018640; The Israel Science Foundation (grant No. 3380/19); The BIU Center for Research in Applied Cryptography and Cyber Security, and the Center for Cyber Law and Policy at the University of Haifa, both in conjunction with the Israel National Cyber Bureau in the Prime Minister's Office.

Availability

The polyglot and GCM tools along with proof-of-concepts are available at https://github.com/corkami/mitra and https://github.com/kste/keycommitment.

References

- [AA14] Ange Albertini and Jean-Philippe Aumasson. A binary magic trick, angecryption. International Journal of Proof-of-Concept or GTFO, 0x03:37– 41, 2014. https://archive.org/details/ pocorgtfo03.
- [AAE⁺14] Ange Albertini, Jean-Philippe Aumasson, Maria Eichlseder, Florian Mendel, and Martin Schläffer. Malicious hashing: Eve's variant of sha-1. In Selected Areas in Cryptography – SAC 2014, pages 1–19, Cham, 2014. Springer International Publishing.
- [ABL⁺14] Elena Andreeva, Andrey Bogdanov, Atul Luykx, Bart Mennink, Nicky Mouha, and Kan Yasuda. How to securely release unverified plaintext in authenticated encryption. In ASIACRYPT (1), volume 8873 of Lecture Notes in Computer Science, pages 105– 125. Springer, 2014.

- [ABN10] Michel Abdalla, Mihir Bellare, and Gregory Neven. Robust encryption. In TCC, volume 5978 of Lecture Notes in Computer Science, pages 480–497. Springer, 2010.
- [ADG⁺20] Ange Albertini, Thai Duong, Shay Gueron, Stefan Kölbl, Atul Luykx, and Sophie Schmieg. How to abuse and fix authenticated encryption without key commitment. Cryptology ePrint Archive, Report 2020/1456, 2020. https://ia.cr/2020/ 1456.
- [Alba] Ange Albertini. Hash collisions and exploitations. Date Accessed: Oct. 13, 2020. https://github. com/corkami/collisions.
- [Albb] Jim Albrecht. Introducing Subscribe with Google. Date Accessed: Oct 4, 2020. https: //blog.google/outreach-initiatives/ google-news-initiative/ introducing-subscribe-google/.
- [Alb15] Ange Albertini. Abusing file formats. International Journal of Proof-of-Concept or GTFO, 0x07:18– 41, 2015. https://archive.org/details/ pocorgtfo07.
- [AWSa] AWS Encryption SDK. Date Accessed: Oct. 13, 2020. https://docs.aws.amazon.com/ encryption-sdk/latest/developer-guide/ introduction.html.
- [awsb] AWS Key Management Service concepts AWS Key Management Service. Date Accessed: Sep 1, 2020. https://docs.aws.amazon.com/kms/ latest/developerguide/concepts.html.
- [BCK96] Mihir Bellare, Ran Canetti, and Hugo Krawczyk. Keying hash functions for message authentication. In CRYPTO, volume 1109 of Lecture Notes in Computer Science, pages 1–15. Springer, 1996.
- [BDPS12] Alexandra Boldyreva, Jean Paul Degabriele, Kenneth G. Paterson, and Martijn Stam. Security of symmetric encryption in the presence of ciphertext fragmentation. In *EUROCRYPT*, volume 7237 of *Lecture Notes in Computer Science*, pages 682–699. Springer, 2012.
- [BDPS13] Alexandra Boldyreva, Jean Paul Degabriele, Kenneth G. Paterson, and Martijn Stam. On symmetric encryption with distinguishable decryption failures. In *FSE*, volume 8424 of *Lecture Notes in Computer Science*, pages 367–390. Springer, 2013.
- [Bih94] Eli Biham. New types of cryptanalytic attacks using related keys. J. Cryptol., 7(4):229–246, 1994.

- [BMOS17] Guy Barwell, Daniel P. Martin, Elisabeth Oswald, and Martijn Stam. Authenticated encryption in the face of protocol and side channel leakage. In ASIACRYPT (1), volume 10624 of Lecture Notes in Computer Science, pages 693–723. Springer, 2017.
- [BN00] Mihir Bellare and Chanathip Namprempre. Authenticated encryption: Relations among notions and analysis of the generic composition paradigm. In ASIACRYPT, volume 1976 of Lecture Notes in Computer Science, pages 531–545. Springer, 2000.
- [BN08] Mihir Bellare and Chanathip Namprempre. Authenticated encryption: Relations among notions and analysis of the generic composition paradigm. *J. Cryptology*, 21(4):469–491, 2008.
- [BT16] Mihir Bellare and Björn Tackmann. The multi-user security of authenticated encryption: AES-GCM in TLS 1.3. In Advances in Cryptology - CRYPTO 2016 - 36th Annual International Cryptology Conference, August 14-18, 2016, Proceedings, Part I, volume 9814 of Lecture Notes in Computer Science, pages 247–276. Springer, 2016.
- [BZG20] Gabrielle Beck, Maximilian Zinkus, and Matthew Green. Automating the development of chosen ciphertext attacks. In 29th USENIX Security Symposium, USENIX Security 2020, August 12-14, 2020, pages 1821–1837. USENIX Association, 2020.
- [CAE14] CAESAR: Competition for Authenticated Encryption: Security, Applicability, and Robustness, May 2014. http://competitions.cr.yp.to/ caesar.html. Date Accessed: 14 Oct 2020.
- [CKVW10] Ran Canetti, Yael Tauman Kalai, Mayank Varia, and Daniel Wichs. On symmetric encryption and point obfuscation. In TCC, volume 5978 of Lecture Notes in Computer Science, pages 52–71. Springer, 2010.
- [Cry] CrystalOnScript. Protect your subscription content with client-side encryption. Date Accessed: Oct 4, 2020. https://amp.dev/documentation/ guides-and-tutorials/develop/ monetization/content_encryption/.
- [DGRW18] Yevgeniy Dodis, Paul Grubbs, Thomas Ristenpart, and Joanne Woodage. Fast message franking: From invisible salamanders to encryptment. In *CRYPTO (1)*, volume 10991 of *Lecture Notes in Computer Science*, pages 155–186. Springer, 2018.
- [DGRW19] Yevgeniy Dodis, Paul Grubbs, Thomas Ristenpart, and Joanne Woodage. Fast message franking: From invisible salamanders to encryptment.

Cryptology ePrint Archive, Report 2019/016, 2019. https://eprint.iacr.org/2019/016.

- [EPRS17] Adam Everspaugh, Kenneth G. Paterson, Thomas Ristenpart, and Samuel Scott. Key rotation for authenticated encryption. In *CRYPTO (3)*, volume 10403 of *Lecture Notes in Computer Science*, pages 98–129. Springer, 2017.
- [fil] Just Solve the File Format Problem. Date Accessed: Oct 4, 2020. http://fileformats.archiveteam.org/.
- [FIM20] Rintaro Fujita, Takanori Isobe, and Kazuhiko Minematsu. ACE in chains: How risky is CBC encryption of binary executable files? In ACNS (1), volume 12146 of Lecture Notes in Computer Science, pages 187–207. Springer, 2020.
- [FJP13] Pierre-Alain Fouque, Jérémy Jean, and Thomas Peyrin. Structural evaluation of AES and chosenkey distinguisher of 9-round AES-128. In CRYPTO (1), volume 8042 of Lecture Notes in Computer Science, pages 183–203. Springer, 2013.
- [FOR17] Pooya Farshim, Claudio Orlandi, and Răzvan Roşie. Security of symmetric primitives under incorrect usage of keys. *IACR Trans. Symmetric Cryptol.*, 2017(1):449–473, 2017.
- [GLL19] Shay Gueron, Adam Langley, and Yehuda Lindell. AES-GCM-SIV: Nonce Misuse-Resistant Authenticated Encryption. RFC 8452, April 2019.
- [GLR17a] Paul Grubbs, Jiahui Lu, and Thomas Ristenpart. Message franking via committing authenticated encryption. In *CRYPTO (3)*, volume 10403 of *Lecture Notes in Computer Science*, pages 66–97. Springer, 2017.
- [GLR17b] Paul Grubbs, Jiahui Lu, and Thomas Ristenpart. Message franking via committing authenticated encryption. Cryptology ePrint Archive, Report 2017/664, 2017. https://eprint.iacr.org/ 2017/664.
- [goo] Envelope encryption | Cloud KMS Documentation | Google Cloud. Date Accessed: Sep 1, 2020. https://cloud.google.com/kms/docs/ envelope-encryption.
- [HKR15] Viet Tung Hoang, Ted Krovetz, and Phillip Rogaway. Robust authenticated-encryption AEZ and the problem that it solves. In EUROCRYPT (1), volume 9056 of Lecture Notes in Computer Science, pages 15–44. Springer, 2015.

- [HRRV15] Viet Tung Hoang, Reza Reyhanitabar, Phillip Rogaway, and Damian Vizár. Online authenticatedencryption and its nonce-reuse misuse-resistance. In CRYPTO (1), volume 9215 of Lecture Notes in Computer Science, pages 493–517. Springer, 2015.
- [ISO09] Information technology Security techniques — Authenticated encryption. Standard, International Organization for Standardization, Geneva, CH, February 2009.
- [JKX18] Stanislaw Jarecki, Hugo Krawczyk, and Jiayu Xu. OPAQUE: an asymmetric PAKE protocol secure against pre-computation attacks. In *EUROCRYPT* (3), volume 10822 of *Lecture Notes in Computer Science*, pages 456–486. Springer, 2018.
- [JNP15] Jérémy Jean, Ivica Nikolić, and Thomas Peyrin. Deoxys v1.3. CAESAR submissions, 2015. http://competitions.cr.yp.to/round2/ deoxysv13.pdf.
- [KR07] Lars R. Knudsen and Vincent Rijmen. Knownkey distinguishers for some block ciphers. In ASI-ACRYPT, volume 4833 of Lecture Notes in Computer Science, pages 315–324. Springer, 2007.
- [KR14] Ted Krovetz and Phillip Rogaway. The OCB Authenticated-Encryption Algorithm. RFC 7253, May 2014.
- [Kra19] Dr. Hugo Krawczyk. The OPAQUE Asymmetric PAKE Protocol. Internet-Draft draft-krawczyk-cfrgopaque-03, Internet Engineering Task Force, 2019. Work in Progress.
- [KY00] Jonathan Katz and Moti Yung. Unforgeable encryption and chosen ciphertext secure modes of operation. In FSE, volume 1978 of Lecture Notes in Computer Science, pages 284–299. Springer, 2000.
- [LGR] Julia Len, Paul Grubbs, and Tom Ristenpart. Re: [Cfrg] Second RGLC on draftirtf-cfrg-hpke. Date Accessed: Oct 4, 2020. https://mailarchive.ietf.org/arch/ msg/cfrg/culAsRgMOvpPQcdvmXBrb8Muai8/.
- [LGR21] Julia Len, Paul Grubbs, and Thomas Ristenpart. Partitioning oracle attacks. In *30th USENIX Security Symposium (USENIX Security 21)*. USENIX Association, August 2021.
- [LP20] Gaëtan Leurent and Thomas Peyrin. SHA-1 is a shambles: First chosen-prefix collision on SHA-1 and application to the PGP web of trust. In USENIX Security Symposium, pages 1839–1856. USENIX Association, 2020.

- [nac] NaCl: Networking and Cryptography library. Date Accessed: Oct 4, 2020. https://nacl.cr.yp. to/, version 2016.03.15 of the index.html web page.
- [nis] Lightweight Cryptography. https://csrc.nist. gov/projects/lightweight-cryptography. Date Accessed: 14 Oct 2020.
- [NIS07a] NIST Special Publication 800-38C. Recommendation for Block Cipher Modes of Operation: the CCM Mode for Authentication and Confidentiality. National Institute of Standards and Technology, 2007.
- [NIS07b] NIST Special Publication 800-38D. Recommendation for Block Cipher Modes of Operation: Galois/Counter Mode (GCM) and GMAC. National Institute of Standards and Technology, 2007.
- [NIS16] NIST Special Publication 800-185. SHA-3 Derived Functions: cSHAKE, KMAC, TupleHash, and ParallelHash. National Institute of Standards and Technology, 2016.
- [RBB03] Phillip Rogaway, Mihir Bellare, and John Black. OCB: A Block-Cipher Mode of Operation for Efficient Authenticated Encryption. ACM Trans. Inf. Syst. Secur., 6(3):365–403, 2003.
- [Res18] Eric Rescorla. The Transport Layer Security (TLS) Protocol Version 1.3. RFC 8446, August 2018.
- [Rog04] Phillip Rogaway. Efficient Instantiations of Tweakable Blockciphers and Refinements to Modes OCB and PMAC. In ASIACRYPT, volume 3329 of Lecture Notes in Computer Science, pages 16–31. Springer, 2004.
- [RS06] Phillip Rogaway and Thomas Shrimpton. Deterministic authenticated-encryption: A provable-security treatment of the key-wrap problem. *IACR Cryptology ePrint Archive*, 2006:221, 2006.
- [RVV16] Reza Reyhanitabar, Serge Vaudenay, and Damian Vizár. Authenticated encryption with variable stretch. In ASIACRYPT (1), volume 10031 of Lecture Notes in Computer Science, pages 396–425, 2016.
- [Sas11] Yu Sasaki. Meet-in-the-middle preimage attacks on AES hashing modes and an application to whirlpool. In FSE, volume 6733 of Lecture Notes in Computer Science, pages 378–396. Springer, 2011.
- [SBK⁺17] Marc Stevens, Elie Bursztein, Pierre Karpman, Ange Albertini, and Yarik Markov. The first collision for full SHA-1. In CRYPTO (1), volume 10401 of Lecture Notes in Computer Science, pages 570–596. Springer, 2017.

- [tin] GitHub google/tink: Tink is a multi-language, cross-platform, open source library that provides cryptographic APIs that are secure, easy to use correctly, and hard(er) to misuse. Date Accessed: Oct 4, 2020. https://github.com/google/tink.
- [Tri] Alex Tribble. Improved client-side encryption: Explicit KeyIds and key commitment. Date Accessed: Oct. 13, 2020. https://docs.aws.amazon.com/ encryption-sdk/latest/developer-guide/ introduction.html.
- [Vau02] Serge Vaudenay. Security flaws induced by CBC padding - applications to ssl, ipsec, WTLS ... In EUROCRYPT, volume 2332 of Lecture Notes in Computer Science, pages 534–546. Springer, 2002.

A Notation

Let ε denote the empty string, and let 0^n denote the *n*-bit string consisting of only zeros. Given a block size *n*, the function len_n(X) represents the length of X modulo 2^n as an *n*-bit string, and $X0^{*n}$ is X padded on the right with 0-bits to get a string of length a multiple of *n*. If $X \in \{0, 1\}^*$, then $|X|_n = \lceil |X|/n \rceil$ is X's length in *n*-bit blocks. The operation

$$X[1]X[2]\cdots X[x] \xleftarrow{n} X \tag{27}$$

denotes splitting X into substrings such that |X[i]| = n for $i = 1, ..., x - 1, 0 < |X[x]| \le n$, and $X[1] ||X[2]|| \cdots ||X[x]| = X$.

The set of *n*-bit strings is also viewed as the finite field $GF(2^n)$, by mapping $a_{n-1} \dots a_1 a_0$ to the polynomial $a(x) = a_{n-1} + a_{n-2}x + \dots + a_1x^{n-1} + a_0x^{n-1} \in GF(2)[x]$, and fixing an irreducible polynomial which defines multiplication in the field. For n = 128, the irreducible polynomial is $1 + x + x^2 + x^7 + x^{128}$, the one used for GCM.

The function int(Y) maps the *j*-bit string $Y = a_{j-1} \dots a_1 a_0$ to the integer $i = a_{j-1}2^{j-1} + \dots + a_12 + a_0$, and $str_j(i)$ maps the integer $i = a_{j-1}2^{j-1} + \dots + a_12 + a_0 < 2^j$ to the *j*-bit string $a_{j-1} \dots a_1 a_0$. Let $inc_m(X)$ denote the function which adds one modulo 2^m to X when viewed as an integer:

$$\operatorname{inc}_m(X) := \operatorname{str}_m(\operatorname{int}(X) + 1 \mod 2^m).$$

Define $msb_j(X)$ to be the function that returns the *j* most significant bits of *X*, and $lsb_i(X)$ the *j* least significant bits.

The expression $a \stackrel{?}{=} b$ evaluates to \top if *a* equals *b*, and \bot otherwise.

For a keyed function defined on a domain $K \times X$, we write F(K,X) and $F_K(X)$ interchangeably. If the function has three or more inputs, $K \times N \times X$, then the second input can be written as a superscript, $F(K,N,X) = F_K^N(X)$. If $E : \{0,1\}^n \to \{0,1\}^m$ is a function, then the notation

$$F \leftarrow E(C \parallel \cdot) \tag{28}$$

defines *F* to be the function from $\{0,1\}^{n-|C|}$ to $\{0,1\}^m$ which maps an element $X \in \{0,1\}^{n-|C|}$ to $E(C \parallel X)$.

В Type I, II, and III CommitKeyП Encryption

Algorithm 4: CommitKey _I $\Pi^{Enc}(K, N, A, M)$
Input: $K \in \{0, 1\}^{\kappa_0}, N \in N, A \in A, M \in M$
Output: $C \in C$, $K_{\text{com}} \in \{0,1\}^c$
1 $K_{\text{enc}} \leftarrow F_{\text{enc}}(K)$
2 $K_{\text{com}} \leftarrow F_{\text{com}}(K)$
$3 C \leftarrow Enc(K_{\mathrm{enc}}, N, A, M)$
4 return (C, K_{com})

Algorithm 5: CommitKey _{II} $\Pi^{Enc}(K, N_1, N, A, M)$
Input: $K \in \{0,1\}^{\kappa_0}, N_1 \in \{0,1\}^{\nu_1}, N \in N, A \in A,$
$M\inM$
Output: $C \in C, K_{\operatorname{com}} \in \{0,1\}^c$
1 $K_{\text{enc}} \leftarrow F_{\text{enc}}(K, N_1)$
2 $K_{\text{com}} \leftarrow F_{\text{com}}(K)$
$3 C \leftarrow Enc(K_{\mathrm{enc}}, N, A, M)$
$4 \text{ return } (C, K_{\text{com}})$

Algorithm (Commit Kay $\Pi Enc(K, N, N, A, M)$	
Algorithm 6: CommitKey _{III} $\Pi^{Enc}(K, N_1, N, A, M)$	
Input: $K \in \{0,1\}^{\kappa_0}, N_1 \in \{0,1\}^{\nu_1}, N \in N, A \in A,$	
$M\inM$	
Output: $C \in C$, $K_{\operatorname{com}} \in \{0,1\}^c$	
1 $K_{\text{enc}} \leftarrow F_{\text{enc}}(K)$	
2 $K_{\text{com}} \leftarrow F_{\text{com}}(K, N_1)$	
$3 C \leftarrow Enc(K_{\mathrm{enc}}, N, A, M)$	
4 return (C, K_{com})	