Reinforcement Learning-Based SLC Cache Technique for Enhancing SSD Write Performance

Sangjin Yoo and Dongkun Shin Sungkyunkwan University, Korea newlandlord@skku.edu, dongkun@skku.edu

Qual-level-cell (QLC) flash memory

- A mainstream storage medium of solid-state drives (SSDs)
- Higher density and lower cost
- Slower performance and lower endurance
 - especially, significantly worse write performance

	SLC	TLC	QLC
Program time (page)	160 us	730 us	3102 us
Read time (page)	30 us	66 us	140 us
Erase time (block)	3 ms	4.8 ms	3.5 ms
Endurance (Max. P/E)	100,000	3,000	1,000

[Comparison of SLC, TLC and QLC flash memory]^[1]

[1] Analysis on Heterogeneous SSD Configuration with Quadruple-Level Cell NAND Flash Memory, 2019 Hotstorage'20

2

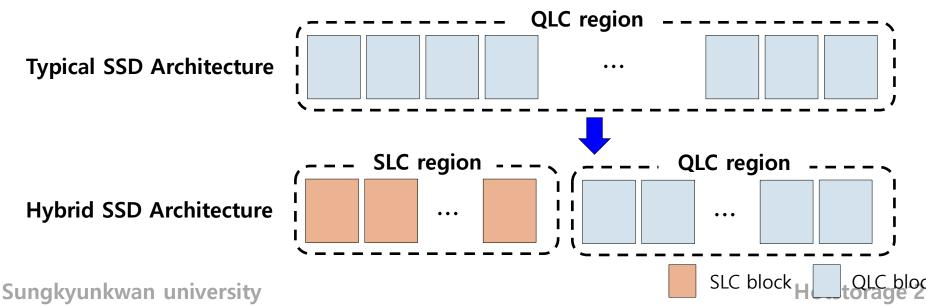
18

Sungkyunkwan university

Hybrid SSD Architecture



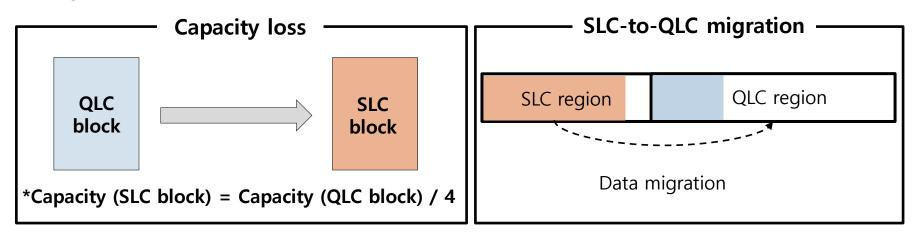
- A partitioned SLC region
 - a cache space of the remaining QLC region
 - hide the slow performance of QLC flash memory



4

1. SLC region size

- considering the trade-off between capacity loss and SLC-to-QLC migration overhead

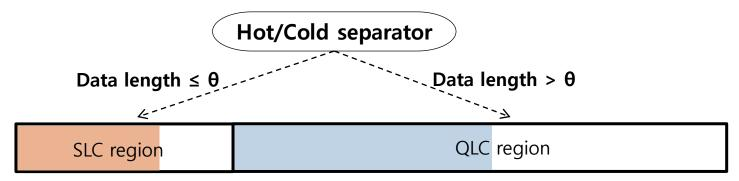


Sungkyunkwan university

Important factors in the hybrid SSD



- 2. Hot/cold separation threshold
 - write only frequently-updated (hot data) at SLC region
 - small data tend to be frequently updated^[2]
 - write request size can be used to distinguish between hot data and cold data



[2] LAST: locally-aware sector translation for NAND flash memory-based storage system, 2008

Sungkyunkwan university

SLC cache management schemes

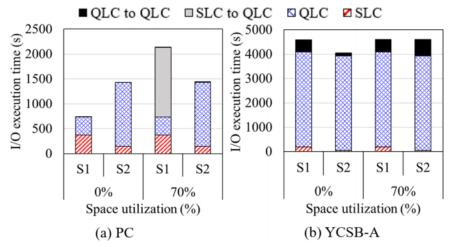


- Two types of hybrid SSDs
 - Static scheme
 - fixed SLC cache size and fixed hot/cold separation threshold
 - Dynamic scheme
 - adjust the SLC region parameters depending on the system states (e.g., amount of stored data, I/O access pattern, etc.)
- Recent QLC SSDs adopt the dynamic scheme-based hybrid SSD architecture
 - The proper SLC cache sizes at different space utilizations are investigated at offline with representative workloads
 - Not exact under unexamined or variable workloads

Sungkyunkwan university

Problem of the current dynamic hybrid SSDs

- 7
- Optimal policy is different depending on space utilization and workload



Hot/cold separation threshold : setting1(64KB), setting2(16KB)

Space	0	20	30	40	50	60	70
utilization (%)	~20	~30	~ 40	~ 50	~60	~70	~ 100
Setting 1	56	50	40	30	25	20	10
Setting 2	40	40	30	25	20	10	5

[A table of the SLC cache size]

- Need a more intelligent algorithm
 - to adjust the SLC cache parameters considering the changing system states

Sungkyunkwan university

Hotstorage²⁰

Reinforcement Learning for dynamic SLC cache

18

8

- Q-learning
 - to learn the optimal SLC cache parameters according to the system states
 - calculates Q-values that tell which action is right in a given state

 $Q(s,a) = Q(s,a) + \alpha(r + \gamma \max_{a} Q(s',a') - Q(s,a))$

- $a(action), s(state), r(reward), s'(next state), a' (action in s'), \alpha(learning rate), \gamma(discount factor)$

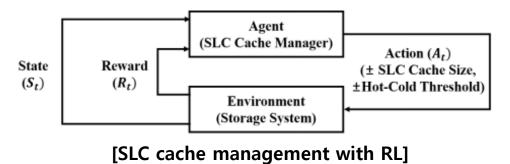
- size of (Q-table) = # of states x # of actions
- ε-greedy algorithm
 - Set ϵ to 0.07 in our experiments

$$\pi(s) = \begin{cases} a^* = argmax_a Q(s, a), 1 - \varepsilon \\ a \neq a^*, \varepsilon \end{cases}$$

Sungkyunkwan university

Reinforcement Learning for dynamic SLC cache

- Environment
 - Defines the state S_t based on the workload characteristics and the internal status of the SSD, and estimates the reward R_t
- SLC cache manager
 - Select an action A_t including changes of the SLC cache size and hot/cold separation threshold



Algorithm 1 SLC Cache ManagementInput: State (S_t) , State (S_{t-1}) , Action (A_{t-1}) Output: Action (A_t) 1: $A_t = \text{GetAction}(S_t)$ 2: Perform A_t 3: $R_t = \text{GetReward}()$ 4: Update Q-value (S_{t-1}, A_{t-1}) with Equation 1

Sungkyunkwan university

Hotstorage'20

9



- Observe to know the change of environment
 - includes both the host and the SSD subsystem
 - Q-table size = 5,184 bytes (=1,296 state x 4 bytes)

Category	Information used for State	# of bins
	SLC cache size	9
SSD	Space utilization	4
	Previous action	9
Host	Demand for SLC writes	2
Workload	Update write frequency in SLC cache	2

Sungkyunkwan university

Sungkyunkwan university

Reward

- Need to consider all write costs to calculate the reward of the previous action
 - SLC/QLC write latency of SLC/QLC mode
 - Delayed time by migration and QLC garbage collection

Algorithm 2 Reward function

Input: $T_{SLC-to-QLC}, T_{QLC-to-QLC}, T_{SLCwrite}, T_{QLCwrite}$, space utilization U

Output: Reward (R_t)

- 1: reclaim cost = $T_{SLC-to-QLC} + T_{QLC-to-QLC}$
- 2: host write $cost = T_{SLCwrite} + T_{QLCwrite}$
- 3: total write $cost = (1-U) \times host$ write $cost + U \times reclaim cost$
- 4: **if** total write cost > average total cost **then**
- 5: R_t = negative reward

6: **else**

- 7: R_t = positive reward
- 8: end if
- 9: Update average total write cost



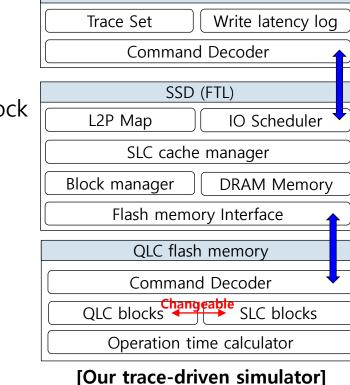
18



QLC-based Hybrid SSD Simulator 32GB density (1channel, 1bank)

Experiments

- Total 2,138 blocks + over-provision 3%
- 256 pages/SLC block, 1024 page/QLC block
- Page size : 16KB
- DRAM memory : 144KB
- FTL
 - 4KB Page-level L2P mapping
 - Fully cached address mapping table
 - GC or migration trigger condition
 - # of free block of each region ≤ 5



Host

12

Hotstorage²⁰

18

Sungkyunkwan university

Experiments



- Compared with two previous dynamic SLC techniques
 - Utilization-aware self tuning (UST)^[3]
 - Dynamic write accelerator (DWA)^[4]
 - Baseline: use only QLC blocks without SLC cache
- Workload characteristics

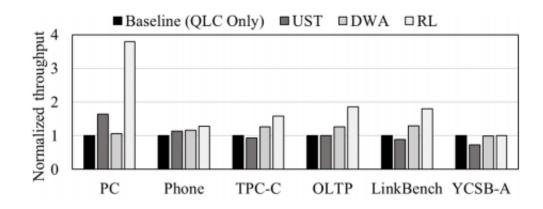
Trace		PC	Phone	TPC-C	OLTP	LinkBench	YCSB-A
Address space (MB)		1,029	7,606	4,622	5,694	4,482	30,241
Total write amount (MB)		46,426	81,833	39,506	25,866	38,391	97,294
Avg. request size (KB)		66.7	42.8	34.3	35.8	28.2	896.3
Write request size distribution (%)	$\leq 128 \text{KB}$	29.47	25.22	53.25	53.4	61.76	0.09
	$\leq 256 \text{KB}$	23.08	1.47	2.06	5.01	3.21	0.06
	≤ 512 KB	27.03	1.76	16.05	12.42	15.58	3.87
	> 512KB	20.42	71.55	28.64	29.17	19.45	95.98

[3] Utilization-aware self-tuning design for TLC flash storage devices, 2016[4] Optimized client computing with dynamic write acceleration, 2014

Sungkyunkwan university

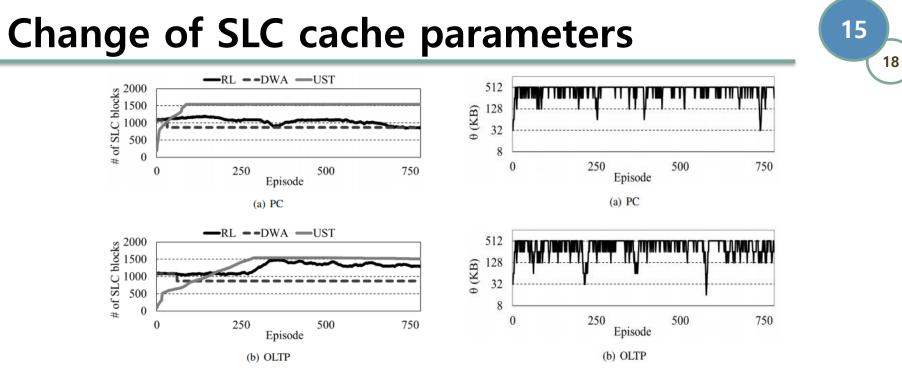
Write Throughput





- RL outperforms all other techniques under most workloads
 - PC trace includes a larger number of hot data
 - In YCSB-A trace, most of the write requests are large and most of data are cold

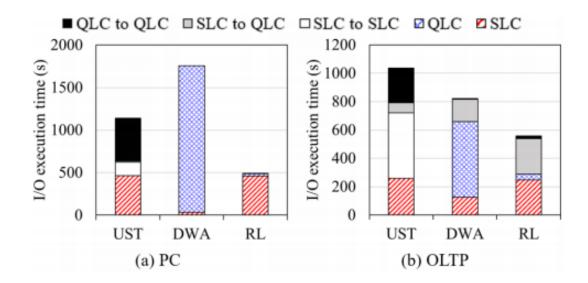
Sungkyunkwan university



- The RL-based method adjusts more dynamically the SLC cache parameters
 - (PC trace) allocates a smaller number of SLC blocks than UST, but maintains a large value of $\boldsymbol{\theta}$

Sungkyunkwan university

I/O Latency Breakdown



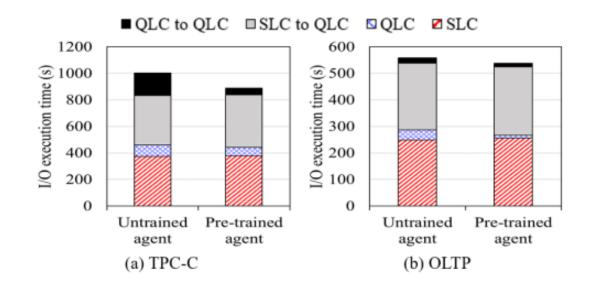
- 65.2% reduction at migration and garbage collection cost vs. UST
- Large QLC write overhead in DWA → removed in the RL scheme

Sungkyunkwan university

Hotstorage'20

16

Effect of Agent Pre-training



- Pre-trained agent improves the write performance by up to 12.8% over untrained agent
 - can be applied quickly to a new system with a pre-trained agent

Sungkyunkwan university

Hotstorage'20

17

Conclusion



- Proposed an RL-based SLC cache technique
 - dynamically determines the optimal SLC cache parameters based on the system states
 - enhance write throughput and write amplification factor by 77.6% and 20.3% on average, respectively
 - without any prior knowledge about host workload or storage characteristics
- Future work
 - examine the effect of the proposed scheme at a real SSD
 - apply the technique at multi-stream SSDs

Sungkyunkwan university